American Academy of Neurology (AAN) **Annual Meeting** April 5–9, 2025 San Diego, CA

Efficacy and Safety of AXS-05 in Alzheimer's Disease Agitation: Results From ACCORD-2, a Phase 3 Randomized Withdrawal Double-Blind Placebo-Controlled Study

Key Objective

To report results from ACCORD-2, a Phase-3, multicenter, double-blind, placebo-controlled, randomized withdrawal study of AXS-05 in Alzheimer's disease agitation

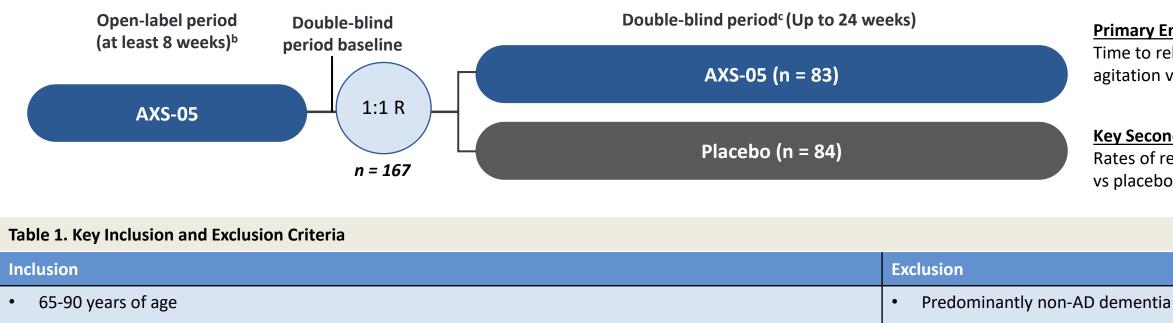
Introduction

- Alzheimer's disease (AD) agitation is a neuropsychiatric symptom that affects approximately 70% of patients with AD and presents as emotional distress, aggressive behavior, disruptive irritability, and disinhibition^{1,2}
- These symptoms are associated with greater caregiver burden, reduced functioning, faster cognitive decline, earlier transition to long-term care, and increased mortality^{3,4}
- Non-pharmacologic, psychosocial interventions are recommended as first-line treatment, but are not always effective⁵
- Pharmacotherapies for AD agitation are often used off-label, exhibit limited efficacy, and carry considerable safety concerns, leaving an unmet need for novel and effective pharmacological treatments with favorable safety and tolerability profiles⁶
- AXS-05 (dextromethorphan-bupropion) is a novel, oral N-methyl-D-aspartate (NMDA) receptor antagonist, sigma-1 receptor agonist, and aminoketone CYP2D6 inhibitor approved by the US Food and Drug Administration for the treatment of major depressive disorder in adults⁷
 - Efficacy and safety of AXS-05 for the treatment of AD agitation was demonstrated in the ADVANCE-1 and ACCORD-1 Phase 2/3 studies^{8,9}

Methods

ACCORD-2 Trial Design

- ACCORD-2 (NCT04947553) was a Phase-3, multicenter, double-blind, placebo-controlled, randomized withdrawal study of AXS-05 in AD agitation
- To show maintenance of effect, participants achieving a sustained clinical response^a and completing \geq 8 weeks of open-label treatment were eligible to enter the double-blind segment



- Probable AD (NIA-AA) and diagnosis of agitation according to the IPA provisional definition of agitation
- MMSE between 10 and 24
- NPI-AA score ≥4
- Completion of the treatment period in ADVANCE-2

AD, Alzheimer's disease; CMAI, Cohen-Mansfield Agitation Inventory; IPA, International Psychogeriatric Association; NIA-AA, National Institute on Aging-Alzheimer's Association; NPI-AA, Neuropsychiatric Inventory-Agitation/Aggression domain; R, randomization. ^aSustained clinical response is defined as ≥ 5 point improvement from the Baseline visit in the ADVANCE-2 study (from which patients in ACCORD-2 were carried over) in the CMAI total score and improvement on the PGI-C (score of ≤ 3) that are both maintained over a period of at least 4 consecutive weeks starting at Week 4. bEligible participants from the ADVANCE-2 were carried over to participate in ACCORD-2. Participants who completed the double-blind treatment or had a relapse were eligible to return to OL treatment, if their total participation did not exceed 52 weeks.

Reference

- 1. Tractenberg. J Neuropsychiatry Clin Neurosci. 2002;14(1):11-8.
- . Sano. Int Psychogeriatr. 2024;36(4):238–250. Porsteinsson, Neurodegener Dis Manag, 2014:4(5):345–349
- Scarmeas. Arch Neurol. 2007;64(12):1755–1761.
- . Lee. Expert Opin Pharmacother. 2023;24(6):691-7
- Koenig. Curr Psychiatry Rep. 2016;18(1):3. 7. Auvelity [package insert]. New York, NY, USA: Axsome Therapeutics, Inc.; 2022
- 8. O'Gorman. et al. CTAD 2020 Digital Conference. Nov 4-7. 2020. 9. Porsteinsson A, et al. American Academy of Neurology Annual Meeting; April 13 18, 2024; Denver, CO.

Acknowledgments

This study was funded by Axsome Therpeutics Inc. Under the direction of the authors, Daniel Roybal. PhD. of Axsome Therapeutics, Inc., provided medical writing and editorial support for this poster

Disclosures

J. Cummings has provided consultation to Acadia, Acumen, ALZpath, Annovis, Aprinoia, Artery, Axsome Therapeutics, Biogen, Biohaven, BioXcel, Bristol-Myers Squib, Eisai, Fosun, GAP Foundation, Green Valley, Janssen, Karuna, Kinoxis, Lighthouse, Lilly, Lundbeck, LSP/eqt, Merck, MoCA Cognition, New Amsterdam, Novo Nordisk, Optoceutics, Otsuka, Oxford Brain Diagnostics, Praxis, Prothena, ReMYND, Roche, Scottish Brain Sciences, Signant Health, Simcere, sinaptica, TrueBinding, and Vaxxinity pharmaceutical, assessment, and investment companies. He is supported by US National Institute of General Medical Sciences (NIGMS) grant P20GM109025, National Institute on Aging (NIA) grant R35AG71476, NIA grant R25 AG083721-01, the Alzheimer's Disease Drug Discovery Foundation (ADDF), the Ted and Maria Quirk Endowment, and the Joy Chambers-Grundy Endowment. G. Grossberg has provided consultation to Acadia, Alkahest, Avanir, Axovant, Axsome Therapeutics, Biogen, BioXcel, Genentech, Karuna, Lundbeck, Otsuka, Roche, and Takeda, He has provided research support for Lilly, Roche, and the National Institute on Aging. He has served on a Speaker's Bureau for Acadia, Biogen, and Eisai and has served on Safety Monitoring Committees for Anavex, EryDel, IntracellularTherapies, Merck, Newron, and Oligomerix. C. Streicher, and H. Tabuteau are current employees of Axsome Therapeutics

with study conduct

QR Code

Scan the QR code at the top of this poster or access https://www.axsomecongresshub.com/AAN2025.shtml to view or download a PDF of this poster or access additional information

Jeffrey Cummings¹, George Grossberg², Caroline Streicher³, Herriot Tabuteau³ ¹University of Nevada, Las Vegas, Las Vegas, NV, USA; ²Saint Louis University School of Medicine, St Louis, MO, USA; ³Axsome Therapeutics Inc. New York, NY, USA

Primary Endpoint Time to relapse of AD agitation vs placebo

Key Secondary Endpoint: Rates of relapse in AXS-05 vs placebo participants

Agitation symptoms not secondary to AD Concurrent medical condition that may interfere

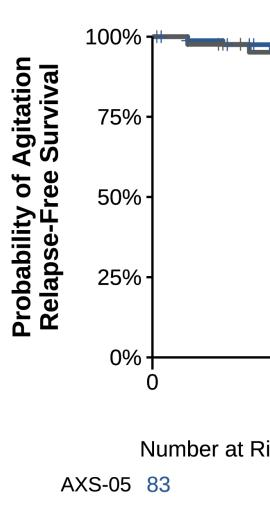
Results

Participant Population

Table 2: Demographics and Baseline Characteristics				
	Open-label period	Double-blind period		
	AXS-05 (N = 295)	AXS-05 (n = 83)	Placebo (n = 84)	
Mean age, years (SD)	74.0 (5.3)	73.3 (4.2)	74.2 (5.6)	
Female, n (%)	186 (63.1)	54 (65.1)	51 (60.7)	
Race, n (%)				
White	268 (90.8)	77 (92.8)	77 (91.7)	
Black	26 (8.8)	5 (6.0)	7 (8.3)	
Asian	0	0	0	
Other or not reported	1 (0.3)	1 (1.2)	0	
Mean baseline CMAI total score ^a	73.3	44.3	45.4	
Mean baseline MMSE score ^a	19.3	21.1	21.7	

Time to Relapse (Primary Endpoint)





Placebo 84

CMAI, Cohen-Mansfield Agitation Inventory; MMSE, Mini-Mental State Examination. ^aBaseline characteristics in the Open-label period column of this table represent baseline values from the ADVANCE-2 trial from which

Relapse Prevention and Worsening of AD Agitation

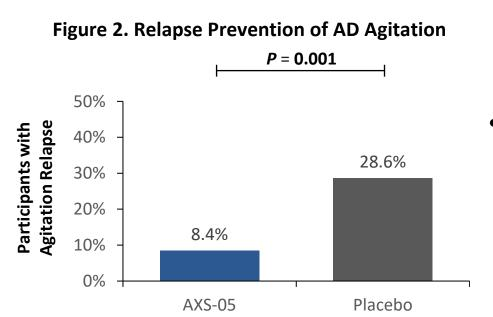


Figure 3. Prevention of Worsening of AD Agitation

20.5%

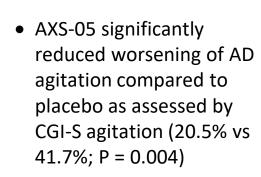
AXS-05

P = 0.004

41.7%

Placebo

• AXS-05 met the key secondary endpoint by significantly preventing relapse of AD agitation compared to placebo (8.4% vs 28.6%; P = 0.001)



Safety

n (%)

Incidence of TE Incidence of ser Discontinuation TEAEs in \geq 3% o

- Anemia Headache Hyperkalemi Somnolence
- AXS-05 was well tolerated, with no new safety signals
- Falls were reported in 2 participants (2.4%) in the AXS-05 group; only one deemed related to study medication
- AXS-05 was not associated with sedation or cognitive decline as measured by MMSE

AD, Alzheimer's disease; CGI-S, Clinical Global Impression-Severity.

50%

40%

30%

participants in the ACCORD-2 trial were carried ove



Figure 1. Kaplan-Meier Plot of Time from Randomization to Relapse of Agitation Symptoms + AXS-05 + Placebo

Two-sided *P*-value from Log-rank Test = 0.001

1 5	10 W	15 eeks	20	25
Risk				
73	66	62	60	1
76	65	52	45	0

^aBaseline values are from the ADVANCE-2 trial from which participants in the ACCORD-2 trial were carried over D. Alzheimer's disease: CMAI. Cohen-Mansfield Agitation Inventory

Table 3. Summary of Treatment-Emergent Adverse Events

-	-		
	Double-blind period		
	AXS-05 (n = 82)	Placebo (n = 84)	
AEs	24 (29.3)	27 (32.1)	
rious TEAEs	0	2 (2.4)	
n due to TEAEs	0	1 (1.2)	
of the AXS-05 group			
	3 (3.7)	1 (1.2)	
	3 (3.7)	2 (2.4)	
ia	3 (3.7)	1 (1.2)	
2	3 (3.7)	0	

• Dizziness was reported in 1 participant in the AXS-05 group

• No deaths were reported in either treatment group

MMSE, Mini Mental State Examination; TEAE, treatment-emergent adverse event.

Agitation relapse defined as:

- ≥10-point increase (worsening) from randomization in the CMAI total score for 2 consecutive weeks or CMAI total score at assessment \geq baseline^a CMAI total score for 2 consecutive weeks
- Hospitalization for worsening AD agitation
- ACCORD-2 met its primary endpoint by significantly delaying the time to relapse of AD agitation with AXS-05 versus placebo (hazard ratio, 0.276)
- Risk of relapse was 3.6-fold less with AXS-05 compared to placebo

Hazard Ratio for Time to Relapse		
Hazard Ratio (95% CI)	0.276 (0.119-0.641)	
. ,		

Conclusions

- The ACCORD-2 Phase 3 trial achieved the primary endpoint, with AXS-05 statistically significantly delaying the time to relapse of AD agitation compared to placebo
- ACCORD-2 also met the key secondary endpoint (prevention of relapse of AD agitation), and reduced worsening for AD agitation compared to placebo, as assessed by CGI-S for AD agitation
- AXS-05 was well tolerated, with no new safety signals
- These results support the use of AXS-05 as a safe and effective treatment for AD agitation, building on data from previous positive Phase 2/3 studies
- If approved, AXS-05 would be a new treatment with a novel mechanism of action for the treatment of AD agitation